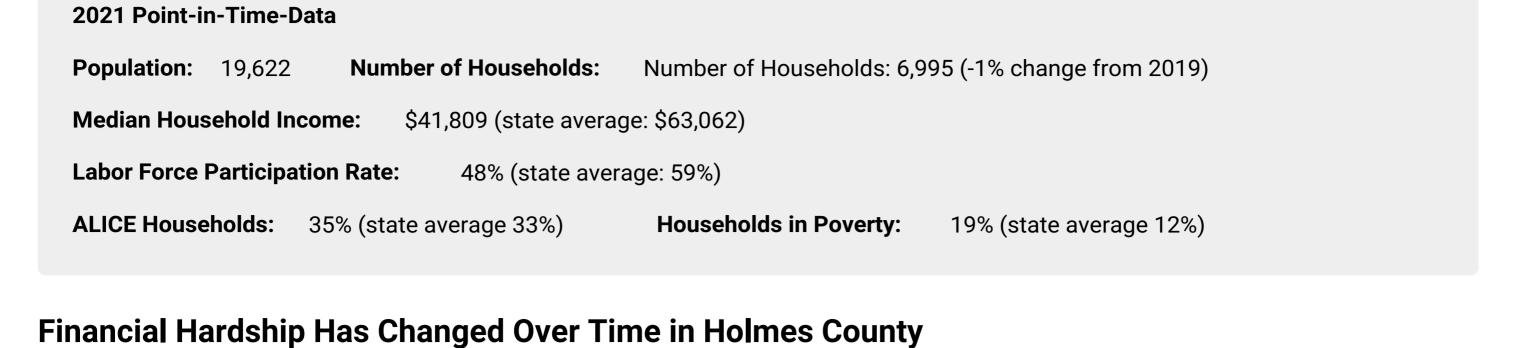
# Florida • County Reports 2021

Counties are the core geography for ALICE data: They reveal variations often masked by statewide averages, and the data is reported regularly and reliably.

## **ALICE IN HOLMES COUNTY**

### ALICE is an acronym for Asset Limited,

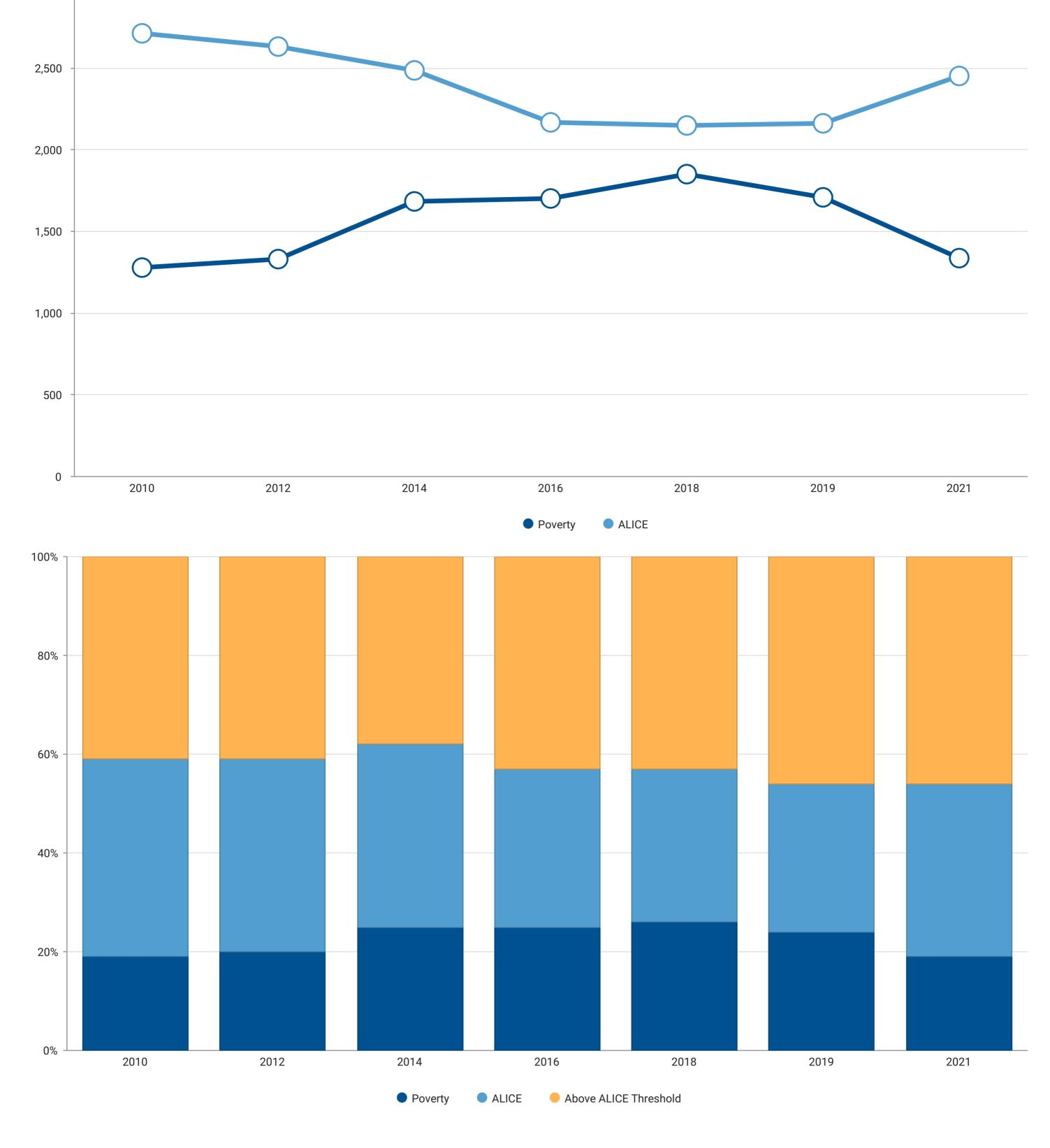
Income Constrained, Employed — households that earn more than the Federal Poverty Level, but less than the basic cost of living for the county. While conditions have improved for some households, many continue to struggle, especially as wages fail to keep pace with the rising cost of household essentials (housing, child care, food, transportation, health care, and a basic smartphone plan). Households below the ALICE Threshold — ALICE households plus those in poverty — can't afford the essentials.



## the COVID-19 pandemic brought employment shifts, health struggles, and school/business closures in 2021, it also

spurred unprecedented public assistance through pandemic relief measures. In 2019, 3,639,583 households in Florida were below the ALICE Threshold; by 2021 that number had changed to 3,866,606. 3,000

As circumstances change, households may find themselves below or above the ALICE Threshold at different times. While



Financial Hardship is Not Equally Distributed

is clear that some groups are more likely to be ALICE than others.

Households by Race/Ethnicity, Holmes County, Florida, 2021

Group

The Cost of Basics Outpaces Wages

\$359

\$0

\$1,964

\$23,568

\$11.78

Under 25

25 to 44 Years

45 to 64 Years

Seniors (65+)

Transportation

**Tax Credits** 

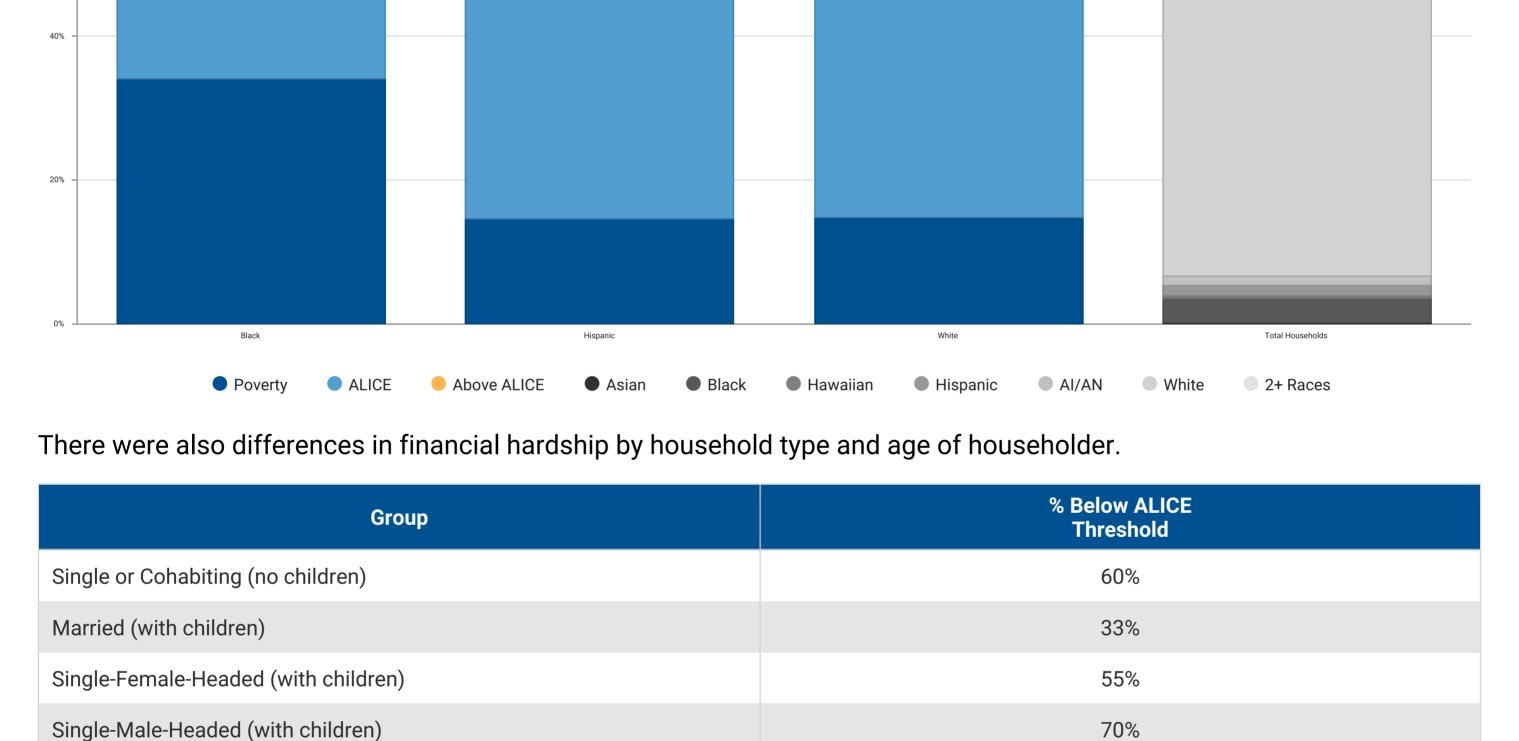
**Monthly Total** 

**Hourly Wage** 

ANNUAL TOTAL

By total number, groups with the largest population of households below the ALICE Threshold tend to also be in the

largest demographic groups. However, when looking at the proportion of each group that is below the ALICE Threshold, it



% Below ALICE

**Threshold** 

81%

49%

54%

55%

Poverty Level of \$12,880 for a single adult and \$26,500 for a family of four.								
Monthly Costs and Credits	Single Adult	One Adult, One Child	One Adult, One In Child Care	Two Adults	Two Adults Two Children	Two Adults, Two In Child Care	Single Senior	Two Seniors
Housing - Rent	\$399	\$318	\$318	\$318	\$442	\$442	\$399	\$318
Housing - Utilities	\$154	\$239	\$239	\$239	\$292	\$292	\$154	\$239
Child Care	\$0	\$172	\$458	\$0	\$344	\$979	\$0	\$0
Food	\$386	\$654	\$587	\$707	\$1,153	\$1,052	\$356	\$653

\$536

\$0

\$2,963

\$35,556

\$17.78

\$836

(\$672)

\$4,352

\$52,224

\$26.11

\$836

(\$1,090)

\$4,638

\$55,656

\$27.83

80 %

Retired

Not In Labor Force

\$312

\$502

\$75

\$180

\$248

\$2,226

\$26,712

\$13.36

\$0

\$442

\$1,004

\$110

\$277

\$457

\$3,500

\$42,000

\$21.00

100 %

\$0

The Household Survival Budget reflects the minimum cost to live and work in the modern economy and includes housing,

child care, food, transportation, health care, a smartphone plan, and taxes. It does not include savings for emergencies or

future goals like college or retirement. In 2021, household costs in every county in Florida were well above the Federal

### Health Care \$224 \$539 \$854 \$539 \$539 \$854 **Technology** \$75 \$75 \$75 \$110 \$110 \$110 Miscellaneous \$160 \$245 \$267 \$245 \$403 \$457 Tax Payments \$207 \$321 \$368 \$269 \$590 \$706

\$457

(\$529)

\$2,779

\$33,348

\$16.67

\$457

(\$336)

\$2,684

\$32,208

\$16.10

The Labor Landscape is Challenging for ALICE Workers

A small portion of adults (16 years and older) in Holmes County were unemployed and a large number were working in 2021. However, a significant portion of both full and part-time workers are paid by the hour; these workers are more likely to have fluctuations in income and less likely to receive benefits. Labor Status, Population 16 and Over, Holmes County, Florida, 2021

60 %

Unemployed

Part-Time Salary

40 %

Part-Time Hourly

# Full-Time Salary

**State Sponsors** 

0 %



20 %

Full-Time Hourly